

## **▲** Safety instructions

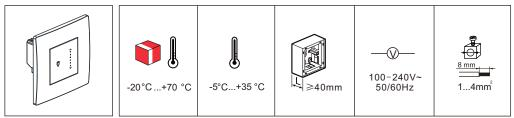
# GB CA IN EUS SG

This product should be installed in compliance with installation rules, preferably by a qualified electrician. Incorrect installation and/or incorrect use can lead to risk of electric shock or fire.

Before carrying out the installation, read the instructions and take account of the product's specific mounting location. Do not open up, dismantle, alter or modify the device except where specifically required to do so by the instructions. All Legrand products must be opened and repaired exclusively by personnel trained and approved by Legrand. Any unauthorised opening or repair completely cancels all liabilities and the rights to replacement and guarantees.

Use only Legrand brand accessories.

#### Presentation



## **Technical characteristics**

	R L		-	C/L			С	L
	❶ ௐௐⅉ	<b>2</b> ↓ ↓ ♥	e	€ + ₹/₽/ቧ	G	O Dimmable	Dimmable LED	
	\$					120		
240V~ 50Hz	5300 W	5 300 VA		5 300 VA	5 200 VA	575 W <= 10 x	5200W <= 10 x	575 W <= 10 x
100V~ 60Hz	5150 W	5 150 VA		5 150 VA	5 100 VA	537 W <= 10 x	5100W <= 10 x	537 W <= 10 x

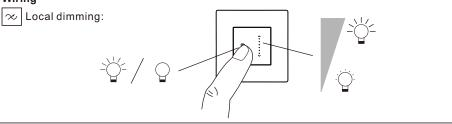
Incandescent lamp

**2** Iron core transformer for extra low-voltage incandescent lamps(e.g.halogen)

Inductive ballast fluorescent lamp with compensator

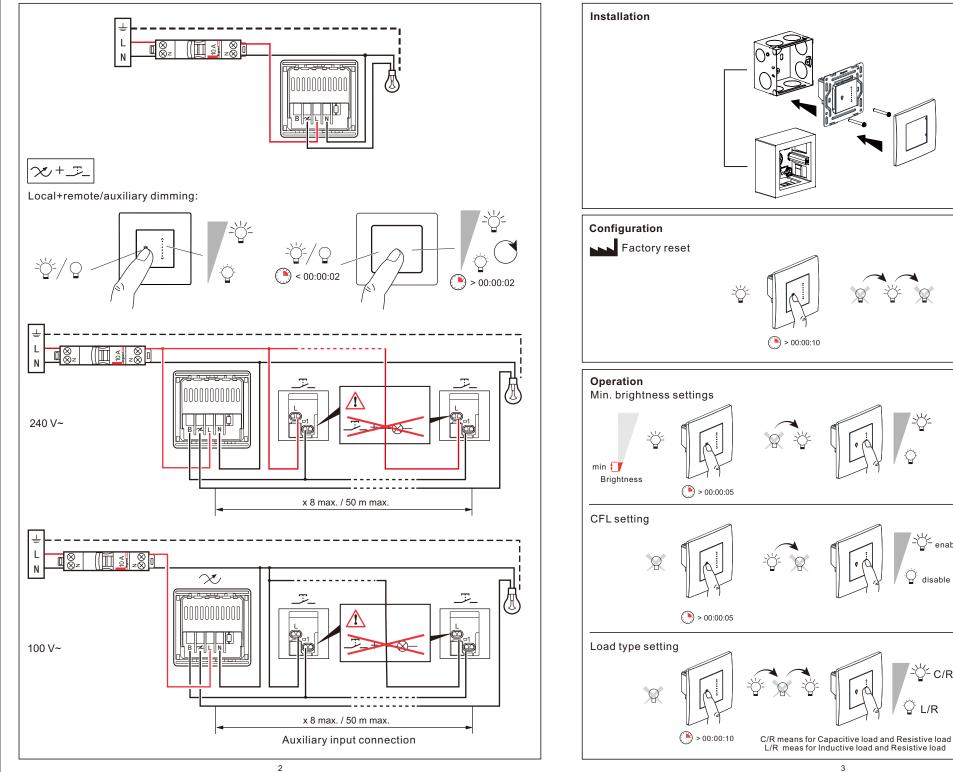
G Electronic step-down converter for extra low-voltage incandescent /fluorescent lamps • Fluorescent lamp O Dimmer CFL Self-ballasted LED lamp

### Wiring



1

LE12388AA



<u>-%-</u>

-\\_\_\_\_\_\_enable

disable

-\\_\_C/R

L/R

Ċ

Q

Q

Q

> 00:00:05

> 00:00:05

> 00:00:05