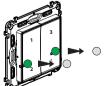


**Briefly** press one of the button of the wireless control to activate it. The indicator lights will flash green and then switch off.

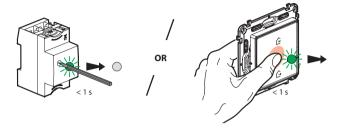


The 2 indicator lights will flash green and then switch off. Your wireless control is ready.

Frequency bands: 2.4 - 2.4835 GHz Power level: < 100 mW

2

## (3) Complete the configuration



To complete your installation, briefly press the configuration button of the **Control Modul** or in the middle of the **wireless master switch**.

All the indicator lights on the products switch off.

## Personalize your scenes

from Legrand Home + Control app (Settings / Scenarios menu) Let yourself be guided



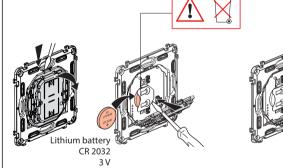
www.legrand.fr

LEGRAND - Pro and Consumer Service - BP 30076 87002 LIMOGES CEDEX FRANCE • www.legrand.com

## **Battery replacement**

If the led flashes 3 times in red when pressing a button -> battery is low







The undersigned,

## Legrand

declares that the radio-electric equipment referred to in these instructions complies with directive 2014/53/EU.

The full text of the EU declaration of conformity is available on the following website:

www.legrandoc.com