### Wireless roller shutters switch 7 521 91 - 7 522 91 - 7 523 91

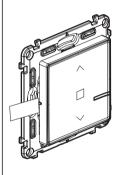


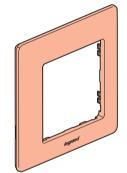
This pack is a connected accessory which requires you to buy and install the connected starter pack and one or more Valena Life with Netatmo connected switches for roller shutters first.



This product only controls Valena Life with Netatmo connected switches for roller shutters

#### Pack contents







Wireless roller shutters switch Finishing plate

Removable stickers

Frequency bands: 2.4 - 2.4835 GHz Power level: < 100 mW



www.legrand.fr

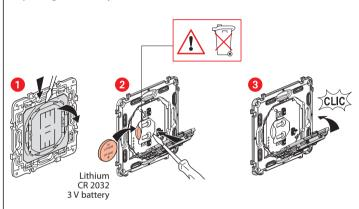
LEGRAND - Pro and Consumer Service - BP 30076 87002 LIMOGES CEDEX FRANCE • www.legrand.com

#### Install the wireless roller shutters switch

To pair the wireless roller shutters switch with your connected installation, you should follow the instructions:

- in the user guide in your connected starter pack
- in the Legrand Home + Control application (Settings/Add a new product section)
- or consult the user manual on legrand.fr

### Replacing the battery



# SIMPLIFIED **EU** DECLARATION OF CONFORMITY

The undersigned,

## Legrand

declares that the radio-electric equipment referred to in these instructions complies with directive 2014/53/EU. The full text of the EU declaration of conformity is available on the following website:

www.legrandoc.com