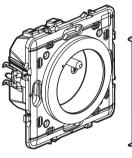
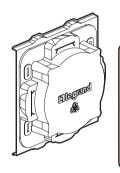
## Connected power outlet 0 648 95 - 0 676 38/39/45 - 0 677 25/75



This pack is a connected accessory which **requires** you to buy and install the Céliane with Netatmo connected starter pack first.

### **Pack contents**





Connected power outlet

Site protection

Finishing plate

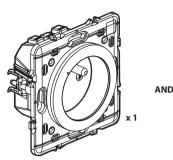
#### A Safety instructions:

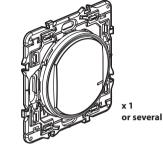
This product should be installed according to the installation regulations and prefeably by a qualified electrician. Incorrect installation and/or use can entail risk of electric shock or fire. Before carrying out the installation, read the instructions and take account of the product's specific mounting location. Do not open, disassemble, alter or modify the device unless specified otherwise in the instructions. All Legrand products must be exclusively opened and repaired by personnel trained and approved by Legrand. Any unauthorised opening or repair completely cancels all liabilities and the rights to replacement and guarantees. Use only Legrand accessories.

LE10061AA

### Before you start: wiring precautions

To control a power outlet, only use the products:



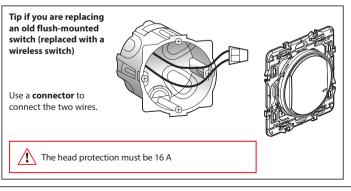


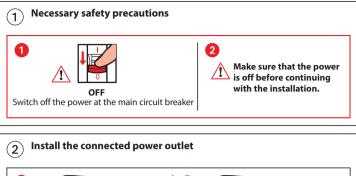
Connected power outlet

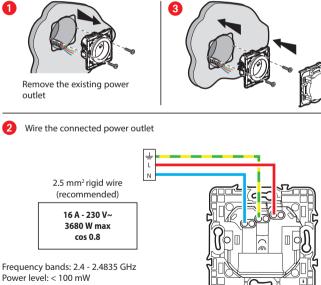
Wireless switches for all control points (not included in this pack)

**Do not use:** a connected switch (with dimmer option) to control a connected power outlet or a traditional power outlet.

#### If you are replacing a power outlet controlled by a switch:







N (neutral) = blue
L (live) = any except blue and green/yellow
↓ (earth) = green/yellow

**3** To add a connected product to your connected installation, you should follow the instructions:

- in the user guide in your connected starter pack
- in the Legrand Home + Control application (Settings/Add a new product section)
- or consult the user manual on legrand.fr



www.legrand.fr

LEGRAND - Pro and Consumer Service - BP 30076 87002 LIMOGES CEDEX FRANCE • www.legrand.com

# SIMPLIFIED EU DECLARATION OF CONFORMITY

The undersigned,

# Legrand

declares that the radio-electric equipment referred to in these instructions complies with directive 2014/53/EU. The full text of the EU declaration of conformity is available on the following website :

## www.legrandoc.com

### 3