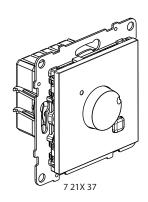


Suno™ THERMOSTAT (FLOOR HEATING) German standard Cat. No(s): 7 21X 37





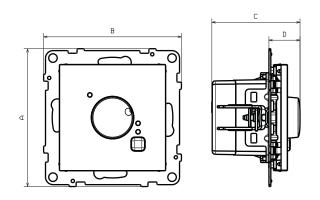
1. USE

Control device for programming and regulating heating units for floor heating systems. Delivered with sonde (4 m).
With N/O free contact and LED.
Mechanisms to be equipped with finishes
Screw or claw fixing.

2. RANGE

Z. HANGE						
Description	White	lvory	Aluminium	Black		
Foor heating thermostat	7 211 37	7 212 37	7 213 37	7 214 37		

3. DIMENSIONS (mm)



References	Α	В	C	D
7 21X 37	72,9	72,9	46,65	16,45

4. CONNECTION

Number of terminals: 6 Type of terminals: with screws

Terminal capacity:

2 x 1.5 mm² flexible or rigid cable

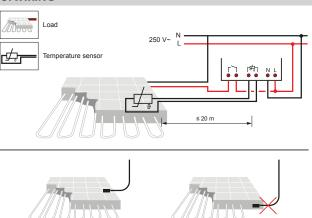
Stripping length:

6 mm

Tool:

flat screwdriver 3.5 mm

5. WIRING



6. FUNCTION

The thermostat (heating/cooling) is equipped with a temperature sensor and provides a changover relay switched depending on the ambient temperature

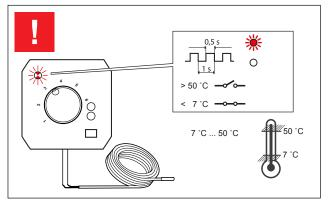
The regulation is ensured by an algorithm with a pulse-width controlled output (0...100% thus ensuring a minimal temperature variation relative to the ambient temperature

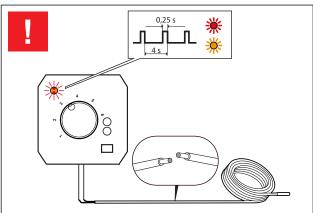
Setting range from room temperature: from 7°C to 40°C

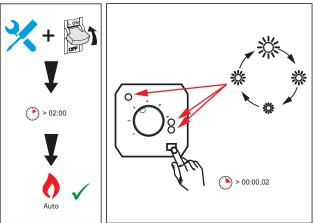
Setting range of the floor temperature:

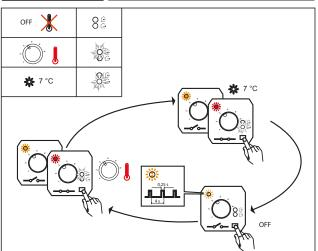
- max: from 25°C to 50°C
- min: from 7°C to 30°C

■ 6.1 Setting the room temperature (internal sensor)









The external probe is used to limit the temperature in the floor.

3 positions for adjusting the floor temperature:

- choice of a maximum temperature (+25°C, +50°C)
- choice of a minimum temperature (+7°C, +30°C)
- no temperature measurement (OFF)

Example: Ambient temperature set to 14° C with a protective low tempe rature set to 10° C, the relay will be switched on as soon as one of the two temperatures will be lower than the respective directions.

7. TECHNICAL CHARACTERISTICS

■ 7.1 Mechanical characteristics

Protection against solid bodies and liquids: IP 40 Protection against impacts: IK 02

■ 7.2 Material characteristics

Polycarbonate

Colours: - White RAL 9003

- Ivory RAL 1013
- Painted aluminium (C010B)
- Painted black (C014A)

Material: - Thermostat cover plate: ABS

- Mechanism casing: PC
- Support: PC grey RAL 7037 + metal
- Claws: Steel

Halogen free UV resistant

Self-extinguishing:

- + 850° C / 30 s for insulating parts holding live parts in place
- $+\ 650^{\circ}\ C\ /\ 30\ s$ for other parts made of insulating materials.

■ 7.3 Electrical characteristics

Voltage: 250 V~ Current: 16 A

Frequency: 50/60 Hz

■ 7.4 Climatic characteristics

Storage and usage temperature: - 10° C to + 70° C Cooling temperature: - 0° C to + 40° C

8. CLEANING

Surface cleaning with a cloth.

Do not use: acetone, tar remover, trichloroethylene.

Maintenance with the following products:

Hexane (EN 60669-1), Methylated spirit, Soapy water, Diluted ammonia, pure bleach diluted to 10%, Window-cleaning products, pre-impregnated wipes.

Caution: A preliminary test should be carried out if other specific cleaning products are to be used

9. STANDARDS AND APPROVALS

Compliance with standards of installation and manufacturing. Refer to e-catalogue.