2 branches video splitter

Description

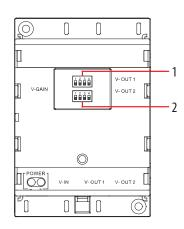
D45 System interface device used to splits the BUS signal into two channels where the video signal can only be transferred from input to output. It provides compensation to the two channels separately and adapts the video signal output from the entrance panel for different distances by video gain settings DIP SWITCH. Mainly used in riser system to divide the riser BUS into several channels. Example : one building particulary high, will use 323007 to adjust video gains by splitting in two channels. One channel is used for lower floors, the other for higher floors. Device can also be used for physically connect the porter switchboard and extend the switchboard installation (in this case, if the switchboard is fitted with a camera, the video signal cannot be transmitted to the handset). DIN RAIL installation.

DIN KAIL Installation.

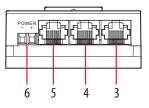
Technical data

Power supply: Stand by current absorption: Max operating current absorption: Stand by power consumption: Operating power consumption: Operating temperature: 30 Vdc ≤ 25 mA @ 30 V ≤ 70 mA @ 30 V 0.75 W 2.1 W (-10)-(+40)°C

Front view



Lower view



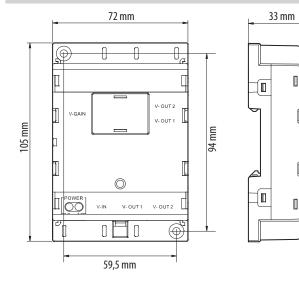
Legend

ſ

F

- 1. Branch 1 video gain setting DIP SWITCH
- 2. Branch 2 video gain setting DIP SWITCH
- 3. Branch 2 RJ45 System BUS output connector
- 4. Branch 1 RJ45 System BUS output connector
- 5. RJ45 System BUS input conanector
- 6. Auxiliary power supply input connector (30 V)

Dimensional data



Video gain setting

ON	
OFF	

DIP switch setting instruction

	Distance	1	2	3	4
Colour signal	0 – 300 m	OFF	OFF	OFF	OFF
	300 – 700 m	ON	OFF	OFF	OFF
	700 – 1000 m	ON	ON	OFF	OFF
B/W signal	1000 –1500 m	ON	ON	ON	OFF
	1500 – 2000 m	ON	ON	ON	ON



BT00458-b-EN

13/05/2013